# Biotinylated Human Claudin 6 Protein-VLP

#### CLD-HM006B Cat. No.



Description	
Source	Recombinant Biotinylated Full length Human Claudin 6 Protein-VLP is expressed from HEK293.
	It contains Met1-Val220.
Accession	P56747
Molecular Weight	The target protein has a predicted MW of 24.5 kDa.
Endotoxin	Less than 1EU per μg by the LAL method.
Purity	> 95% as determined by HPLC

### Formulation and Storage

**Formulation** Supplied as 0.22µm filtered solution in PBS, 300mM L-arginine (pH 7.4).

Valid for 6 months from date of receipt when stored at -80°C. Recommend to aliquot the protein into smaller Storage

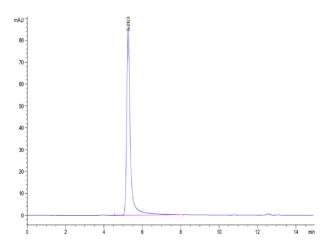
quantities for optimal storage. Please minimize freeze-thaw cycles.

# **Background**

Claudin-6 is a multipass transmembrane protein in the Claudin family. Claudin-6 is expressed by epithelial cells where it participates in tissue development and the maintenance of tight junction integrity. Human Claudin-6 shares 88% and 86% amino acid sequence identity with mouse and rat Claudin-6, respectively.

# **Assay Data**

#### SEC-HPLC

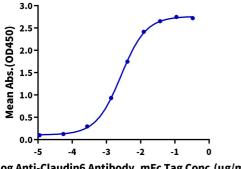


The purity of Biotinylated Human Claudin 6 VLP is greater than 95% as determined by SEC-HPLC.

#### **ELISA Data**

#### **Biotinylated Human Claudin 6 VLP ELISA**

0.5μg Biotinylated Human Claudin 6 VLP Per Well



Log Anti-Claudin6 Antibody, mFc Tag Conc.(μg/ml)

Immobilized Biotinylated Human Claudin 6 VLP at 5µg/ml (100µl/well) on the streptavidin precoated plate (5µg/ml). Dose response curve for Anti-Claudin6 Antibody, mFc Tag with the EC50 of 6.5ng/ml determined by ELISA (QC Test).

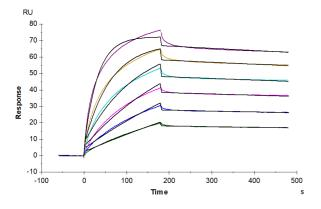
# Biotinylated Human Claudin 6 Protein-VLP

Cat. No. CLD-HM006B



# **Assay Data**

# **SPR Data**



Biotinylated Human Claudin 6 VLP captured on CM5 Chip via streptavidin can bind Anti-Claudin 6 Antibody with an affinity constant of 0.16 nM as determined in SPR assay (Biacore T200).